Thermonet 150W/m² TDB Kits

For installation Under Tile & Stone Floors





Lifetime Warranty

We are so confident in the quality of Thermoscreed Underfloor Heating that we give each cable a warranty that lasts a Lifetime with 3 year warranty on the Thermostat.



TwistedTwin cable construction

The unique stress free cable construction creates a longer lasting heating cable with zero electromagnetic field (Zero



Full self adhesive mesh

The self adhesive mesh speeds up installation by holding Thermonet matting to the substrate for easy self levelling and tile fixing.



Heating cable protection

Thermonet is installed wire-side-down which means the heating cable is protected from damage during installation by the hard wearing mesh layer.



Primary or secondary heating

Utilising innovative extrusion processes provides real 'lay flat' technology that makes installing Thermonet easy. The matting system is only 3.5mm thick with a low profile cold tail of only 4mm thick which is typically concealed withing the tile adhesive layer.



Techinical Data

6 Concrete substrate



Kit includes: Thermonet 150Wm² Mat, Dual Control Thermostat (5246 Black), Floor Temperature Sensor, Sensor Conduit, Fixing Tape, Cable Monitor, Installation Guide & Warranty Form.

Width	500mm	
Heated Width	430mm	
Thickness	3.5mm	
Max. Temperature	28°C*	
Protection Rating	IP68	
Warranty	Lifetime on heating mat	
Wattage	150W/m²	
Conductor Type	Single Ended	
Cold Tail Length	5m	

^{*} Regulated by floor sensing thermostat











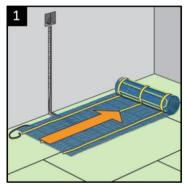




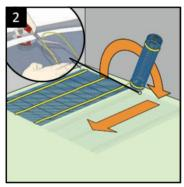


Installation Overview

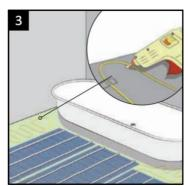
Thermonet electric underfloor heating mat is quick and easy to install. This overview gives a guide to the basics. Always read the instructions in full before attempting your own installation.



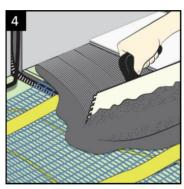
Roll out the mesh
The mesh should be laid wire side down



Cut the mesh (not the cable) Turn the mesh 180° and continue rolling



Loose run for irregular areas Remove the cable from the mesh, arrange and stick down



Laying the tilesUse a flexible tile adhesive to fix tiles straight over the heating

Thermonet electric underfloor heating mat is quick and easy to install. This overview gives a guide to the basics. Always read the instructions in full before attempting your own installation.

Thermonet Mesh 150W/m² TDB Kits

		,		
Stock Code	Size (m)	Area (m²)	Output (W)	Resistance (Ω)
111502TDB	2 x 0.5	1.0	150	353
111503TDB	3 x 0.5	1.5	225	235
111504TDB	4 x 0.5	2.0	300	176
111505TDB	5 x 0.5	2.5	375	141
111506TDB	6 x 0.5	3.0	450	118
111507TDB	7 x 0.5	3.5	525	101
111508TDB	8 x 0.5	4.0	600	88
111509TDB	9 x 0.5	4.5	675	78
111510TDB	10 x 0.5	5.0	750	71
111512TDB	12 x 0.5	6.0	900	59
111514TDB	14 x 0.5	7.0	1050	50
111516TDB	16 x 0.5	8.0	1200	44
111518TDB	18 x 0.5	9.0	1350	39
111520TDB	20 x 0.5	10.0	1500	35
111524TDB	24 x 0.5	12.0	1800	29
111528TDB	28 x 0.5	14.0	2100	25
111532TDB	32 x 0.5	16.0	2400	22

